

California Breathing and Asthma Management Academy (AsMA) Model

Natalie Sacramento, MPH

California Department of Public Health

The State of Asthma in California and the Asthma Management Academy

Natalie Sacramento, MPH
California Breathing Unit
Environmental Health Investigations Branch
California Department of Public Health
November 10, 2023



California Breathing

California Department of Public Health's (CDPH) California Breathing Unit focuses on asthma surveillance and developing interventions that improve asthma self-management and environmental conditions that cause or worsen asthma in the most impacted communities.





Presentation Objectives

- 1) Discuss the burden of asthma in California
- 2) Introduce the Asthma Management Academy
- 3) Demonstrate the impact of the Asthma Management Academy

The State of Asthma in California



Asthma in California

How many people in California have asthma?



5.7 Million People



Asthma in California (continued)

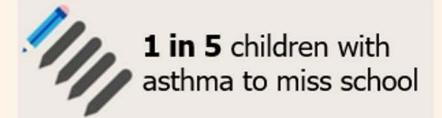
Every year, asthma causes:

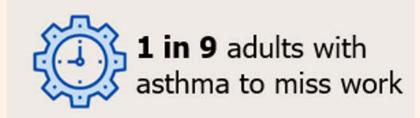


94,000 Emergency Department Visits 9,700 Hospitalizations



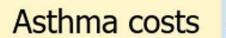
351 Deaths







Asthma in California (continued)











medical premature missed school days







Data Sources: California Health Interview Survey (2021); California Department of Health Care Access and Information (2021); California Department of Public Health Vital Records (2021); Nurmagambetov, Kuwahara, Garbe (2018) Annals of the American Thoracic Society 15: 348-356; Barnett, Nurmagambetov (2011) Journal of Allergy and Clinical Immunology 127: 145-152

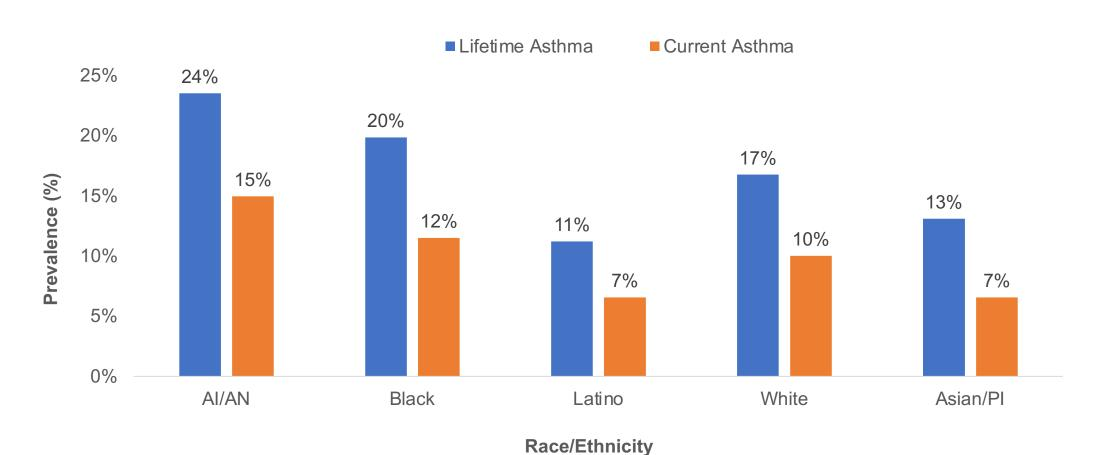
California Breathing | Environmental Health Investigations Branch | California Department of Public Health Contact us at California.Breathing@cdph.ca.gov



Asthma Inequities



Lifetime and Current Asthma Prevalence by Race/Ethnicity All ages



Data source: CHIS, 2021

Abbreviations: AI/AN = American Indian or Alaskan Native

PI = Pacific Islander

Asthma Racial Inequities in California

Compared to White Californians:

Black Californians are more likely to suffer from severe asthma and die from asthma



 American Indian and Alaskan Native Californians are more likely to have asthma and suffer from severe asthma



 Hispanic or Latino Californians are less likely to have asthma than White Californians, but are more likely to suffer from severe asthma





Asthma Inequities in California Children

Compared to adults, children (0-17 years old) are more likely to have severe asthma



Compared to White children:

Black children are more likely to have asthma and suffer from severe asthma

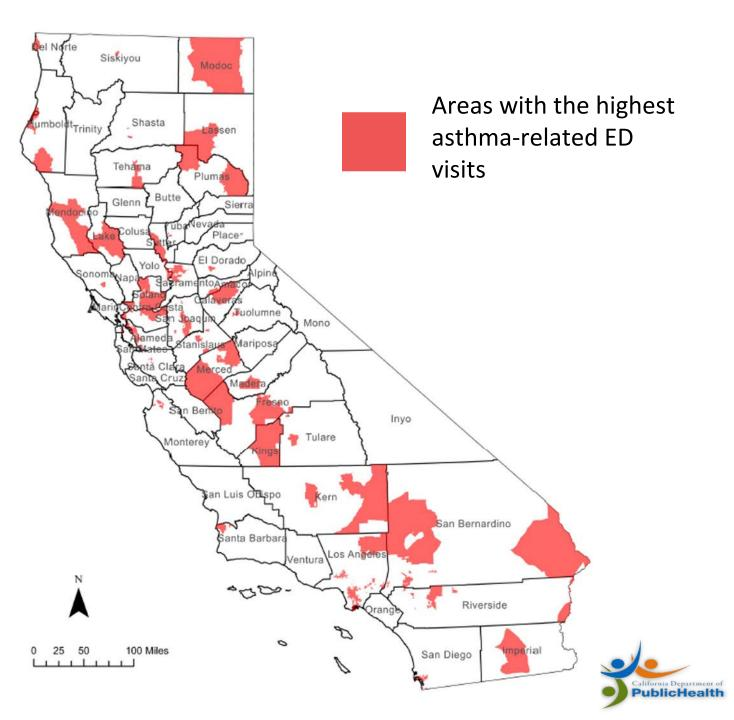


 Hispanic or Latino children are more likely to have asthma and suffer from severe asthma





Areas with the Highest Asthma-related ED Visits



California Breathing Focus Areas

- Racial/ethnic groups with documented asthma disparities
- Children
- Areas of California with high asthma burden







Asthma Management Academy



Community Health Worker (CHW) Focus



Community Health Workers (CHWs) are trusted members of the community that leverage shared experiences and linguistic and cultural relationships to bridge their community and health services.

Who are CHWs?

Community Health Worker (CHW)

Health or Patient Advocate

Outreach Worker

Peer Educator

Community Health Representative

Community Leader

Case Manager

Care Coordinator

Community Health Advisor

Promotores de Salud

Patient Navigator

CHWs and Asthma Care

Families that receive asthma self-management education from CHWs experience improved health outcomes including:

- Reduced health care visits and costs
- Better medication adherence
- Reduced missed work or school days
- Increased confidence to self-manage asthma
- Ability to identify and reduce asthma triggers



What is the Asthma Management Academy (AsMA)?





CHWs receive training on:

- How to deliver evidence-based asthma self-management (AS-ME) education
- How to conduct an in-home trigger assessment
- Best practices for asthma home visiting

Photo source: CDPH, Environmental Health Investigations Branch

Goals of the AsMA

- Reduce the asthma burden in the most impacted communities in California
- Provide culturally and linguistically appropriate professional development for CHWs



Photo source: CDPH, Environmental Health Investigations Branch

AsMA Training Details



Training Partners








AsMA Curriculum

- Association of Asthma Educators' (AAE)
 Asthma Education for the CHW curriculum
- Co-facilitated by a CHW and certified asthma educator (AE-C)
- Interactive and participatory modules
- Skill-based testing





AsMA Modules

- AAE Module 1: The basics of asthma
- AAE Module 2: Trigger identification and reduction
- AAE Module 3: Medications
- AAE Module 4: Medication delivery devices
- AAE Module 5: Assessment and monitoring
- CDPH Module: In-home asthma trigger assessment
- CDPH Module: Best practices for asthma home visiting



AsMA Training Logistics

- ~18-20-hours of training
- virtual training or in-person
- Available in English or Spanish
- 10 participants per AsMA





Highly Interactive Training



In-person trainings



Virtual trainings via Zoom



Teach-back Method

The teach-back method is a way of checking understanding by asking clients to state in their own words what they need to know or do about their health.







AsMA Training Kits

Includes:

- Demonstration inhalers
- Spacer
- Peak flow meter
- AAE participant manual
- And more!











Certificates of Completion

- Certificate of Completion from CDPH California
 Breathing
- Certificate of Completion from AAE
 - Pass with 80% or higher
 - Scenario-based competency test
 - Not a certification exam



San Bernardino County, 2018



Impact of the AsMA



AsMA Partner Organizations and Participants



The AsMA has trained **634** CHWs from **91** organizations including:













91 partner organizations Data Sources:

Asthma Burden and AsMA Activities

Legend

County boundaries

Asthma Burden

Census tracts >75th percentile for asthma ED visit rates, all ages, 2015-2017

Program Activities



Current CDPH training partner



Coverage areas of managed care organizations trained by CDPH

 AsMA partner organizations trained by CDPH

Office of Environmental Health Hazard Assessment (census tracts >75th pctl for asthma ED visits) California Department of Health Care Services (health plan coverage areas

AsMA Data Collection

AsMA participants CHW Knowledge and Skills

Knowledge-based questions

- Pre and Post-tests
- Post-test quizzes after Modules

Skill-based metrics

- Teach-back rubrics
- Competency test (Scenario-based)

Client Asthma Outcomes

Client data from AsMA partners

Emergency Department (ED) Visits & Hospitalizations

Improved asthma control

- Asthma Control Test (ACT)
- Self-reported improvement

Missed work or school days



CHW Knowledge and Skills

AsMA participants increased their asthma knowledge and skills. On average, participants scored

98%

on a competency test covering:





The scope of asthma



Asthma medications and teaching proper use of asthma medication delivery devices



Asthma triggers, such as mold, pests, and smoking



Using asthma assessment and monitoring tools, such as the ACT, AAP

Impact on Individuals with Asthma



Among individuals with poorly controlled asthma who completed **at least one asthma education session** taught by AsMA-trained CHWs:



Summary Slide

- Asthma continues to be a health concern in California, especially for Black Californians.
- The AsMA is a peer-lead training for CHWs where they learn how to deliver evidence-based asthma education.
- Asthma education delivered by AsMA-trained CHWs improved asthma outcomes in patients with poorly controlled asthma.



Acknowledgements

Thank you to all who make the Asthma Management Academy possible!

- AsMA Facilitators
 - Comite Civico del Valle
 - Roots Community Health Center
 - Certified Asthma Educators
- AsMA Participants and Partner Organizations
- Association of Asthma Educators
- Centers for Disease Control and Prevention





Contact Information

California.breathing@cdph.ca.gov

www.cdph.ca.gov/asma

510-620-3624

California Breathing Asthma Surveillance

Data sources:

Asthma


indicators:



california health interview survey







- Prevalence
- Missed work and school days
- Management practices



- EmergencyDepartment Visits
- HospitalDischarges



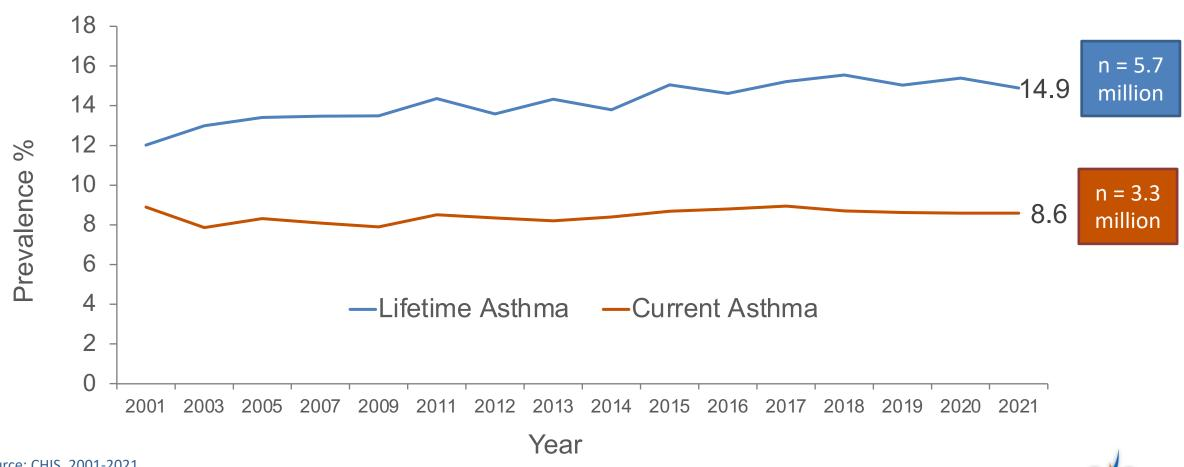
Deaths



Asthma Prevalence



Lifetime and Current Asthma Prevalence (2001–2021)

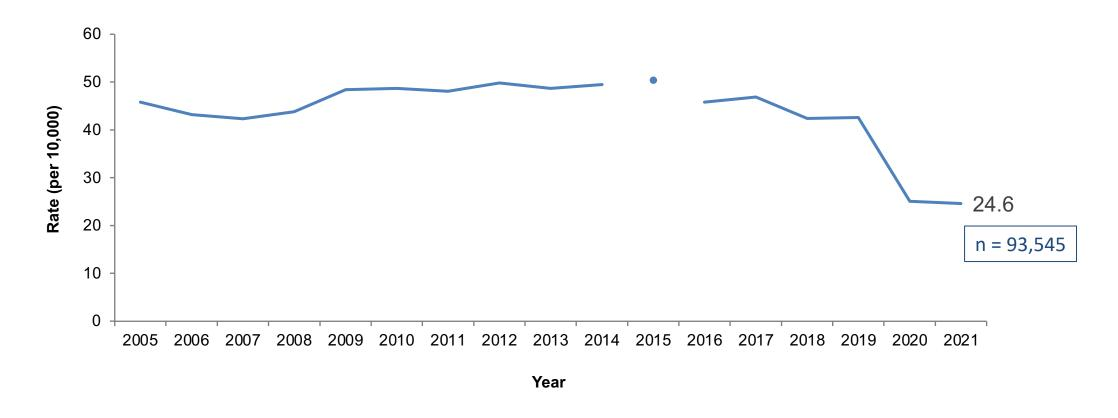


Data source: CHIS, 2001-2021

Asthma-related Emergency Department (ED) Visits



Age-Adjusted Asthma ED Visits per 10,000 Residents California and the U.S., 2005–2021



Data sources: CA data from the Office of Statewide Health Planning and Development (OSHPD), 2005–2021

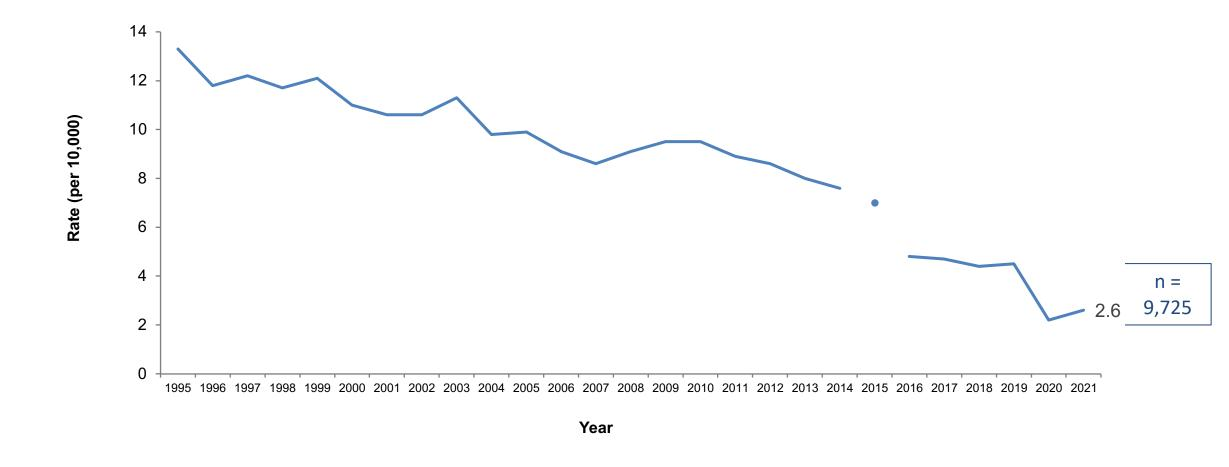
Note: Diagnosis codes changed from ICD-CM-9 to ICD-CM-10 on October 1, 2015. Direct comparisons should not be made between data collected prior to and after this change.



Asthma-related Hospitalizations



Age-Adjusted Asthma Hospitalizations per 10,000 Residents California and the U.S., 1995-2021



Data sources: Department of Health Care Access and Information (HCAI), 2005–2021

change.

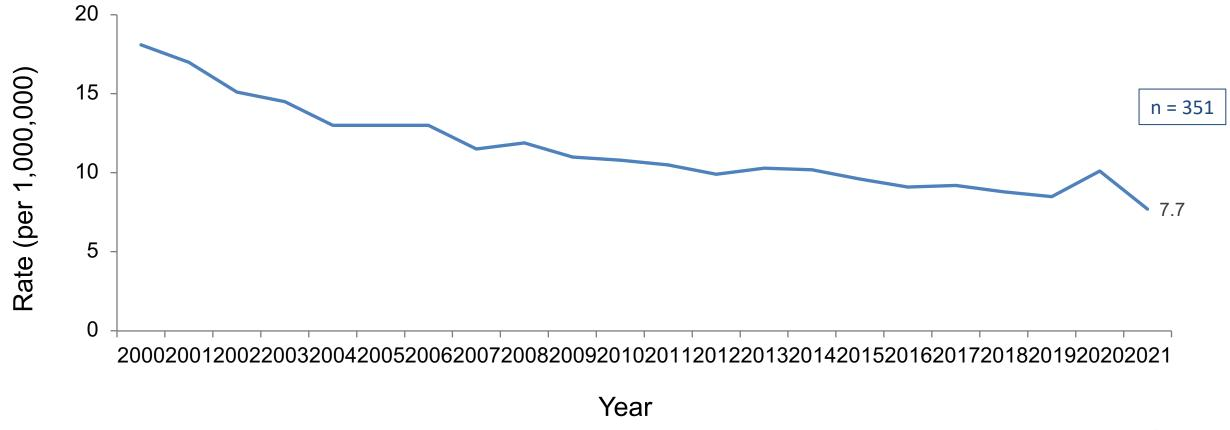




Asthma-related Deaths

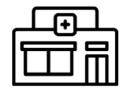


Age-Adjusted Asthma Deaths per 1,000,000 Residents California and the U.S., 2000–2021





AsMA Partner Organization Recruitment Efforts



Organization that can provide asthma self-management education (AS-ME) to clients



Has CHWs in the organization



If possible, provides de-identified client-level data to measure impact of AsMA



Client Ages

57% Children 0-17 years old



33% Adults 18 years old and older



10% Unknown age





Client Race and Ethnicity

